Product Assessment

Report as at 29 Nov 2023



Yarra Global Share Fund

Rating issued on 29 Nov 2023 | APIR: SUN0031AU

Investment objective

The Fund aims to outperform the MSCI All Country World Index \$A by at least 3% p.a. (before fees) on a rolling three-year basis.

Manager	Nikko Asset Management Ltd
Distributor	Yarra Capital Management Group
Sector	International Shares \ Global (Unhedged)
Investment Style	Neutral
RI Classification	Integrated
Absolute Risk	High
Relative Risk	Active - Benchmark Unaware
Investment Timeframe	7+ Years
Benchmark	MSCI World Ex Aust \$A
Min Investment Amount	\$20,000
Redemption Frequency	Daily
Income Distribution	Annually
Fund Size (31 Oct 2023)	\$274.65M
Management Cost	0.99% p.a. Incl. GST
Performance Fee	N/A
Buy / Sell Spread	0.15 % / 0.15 %
Inception Date	31 Jan 1996

Fund facts

- Typically holds between 40 and 50 positions
- · Unhedged currency exposure
- Portfolio turnover is expected to be less than 50% p.a. over a market cycle

Viewpoint

The Fund, managed by Nikko Asset Management's (NAM) Edinburgh-based global equity (GE) team and distributed by Yarra Capital Management, offers investors a relatively concentrated, benchmark unaware international equities exposure. Zenith believes the Fund is well managed by a team of experienced investment professionals who employ an intuitively appealing investment approach.

NAM is a Tokyo-based firm that managed approximately \$US 211 billion (as at 31 October 2023) across a range of asset classes. Established in 1959, NAM has representation in 11 countries, servicing both retail and institutional clients.

The investment team of eight is led by William Low, who has over 35 years of investment experience. Before joining NAM in August 2014, Low worked at Scottish Widows Investment Partnership (SWIP). The five senior members of the team joined NAM from SWIP in August 2014, having worked together on the Global Share strategy from March 2011 to March 2014. Zenith has high regard for the senior members of the team, viewing their experience and long-term working relationship positively.

The GE team believes that equity markets are not entirely efficient and that these inefficiencies can be exploited through detailed fundamental analysis. The GE team adopts a style agnostic, long-term focused investment approach that favours companies generating high and sustainable returns on investment. The Fund is unconstrained, with the GE team permitted to invest in companies across the geographical and market capitalisation spectrum.

The GE team's research includes forecasting companies' financial statements for a minimum of five years. Inputs for these forecasts include macroeconomic variables, industry dynamics and a number of specific fundamental factors. These financial forecasts are utilised to derive fair value estimates for a stock. Company visits and the assessment of management form a critical component of the stock selection process. One-on-one meetings with management are seen as integral in verifying the investment team's financial models. Zenith believes the GE team's security selection process is logically structured, leveraging its experience.

The GE team employs a consensus-based decision-making approach where all research, discussion and portfolio construction decisions involve all team members. Zenith views this positively, as we believe it promotes collective accountability and a strong peer-review process.

The largest weights in the Fund are expected to exhibit the highest degree of upside potential, the greatest conviction levels and return drivers that are stock specific. Zenith believes the GE team's portfolio construction process is well structured, resulting in the team's best ideas being reflected in the Fund.

Zenith notes that NAM has been responsible for managing this Fund since July 2015. Prior to this date, the Fund was managed by Tyndall Investment Management under a multi-manager global equities mandate.



Fund analysis

Fund characteristics

Constraint	Value
Stock Numbers	40 to 50
Active Stock Weight	Max: 5% at initiation (guideline)
Active Sector Weight	-20% to 20% Guideline
Active Country Weight	-20% to 20% Guideline
Cash	Max: 10% Typically below 5%
Expected Portfolio Turnover	Approximately 50% p.a.
Expected Tracking Error	3% p.a. to 8% p.a.

Investment objective and philosophy

The Fund aims to outperform the MSCI All Country World Index \$A by at least 3% p.a. (before fees) on a rolling three-year basis.

The GE team believes that equity markets are not entirely efficient and that these inefficiencies can be exploited through detailed fundamental analysis. The GE team adopts a style agnostic, long-term focused investment approach that favours companies generating high and sustainable returns on investment.

The Fund is unconstrained, with the GE team permitted to invest in companies across the geographical and market capitalisation spectrum.

Zenith believes that the GE team has consistently applied its investment process over the long term, which has produced attractive investment outcomes.

Portfolio applications

In general, compared to most other asset classes, equities offer investors the opportunity for higher capital growth over the longer term with some income. However, this higher growth is also often associated with higher volatility. International equities provide investors with a broad exposure to industries and countries. With such a broad universe, it is expected that managers can deliver superior returns to more conservative asset classes. However, the expectation of greater returns comes with increased volatility, especially when currency movements are considered. Therefore, it is recommended that investors adopt a longer time frame when investing in international equities. It is also recommended that investments in international equities are blended with domestic equities and other asset classes such as fixed income to improve portfolio diversification.

The Fund is a concentrated, benchmark unaware international equities exposure. Given the Fund is neutral style, Zenith expects it to deliver excess returns through a range of market environments. Zenith believes the Fund would be best used as part of a blended global equities portfolio and in combination with other neutral, value or growth-styled global equity managers.

The Fund's portfolio turnover is expected to be less than 50% p.a. over a market cycle, which Zenith considers to be moderate. The GE team has indicated that approximately 35% of the

expected turnover is attributed to resizing existing positions and approximately 65% is due to complete sales and new additions. The Fund utilises a feeder fund structure, whereby the domestic unit trust invests in the Nikko AM Global Equity Fund. In general, realised gains (losses) will be realised at the offshore fund level and likely retained within the fund. As such, distributions from the Fund will be limited to any income derived on the disposal of its investment in the Nikko AM Global Equity Fund.

The Fund is expected to only realise the capital movement in the unit price of the Nikko AM Global Equity Fund and, therefore, investors should anticipate that the Fund will not distribute a significant portion of returns in the form of income. Zenith recommends that investors seeking advice regarding the tax implications of a feeder fund structure should see their tax specialist.

Fund responsible investment attributes

Key Information	Description
Zenith RI classification*	Integrated
Has Responsible Investment Policy	Yes
Negative screens**	Full/Partial
Armaments	Partial
Tobacco	Full
Human rights abuse	Partial
Other Measures	Controversial Weapons (Full), UN Global Impact (Full)
PRI Status	
PRI Signatory	Yes

*Zenith RI Classification scale:

- Traditional
- Aware
- Integrated
- Thematic
- Impact

^{**}Data has been supplied by third parties. While such information is believed to be accurate, we do not accept responsibility for any inaccuracy in such data.



Absolute performance

Performance as at 31 Oct 2023

Monthly performance history (%, net of fees)

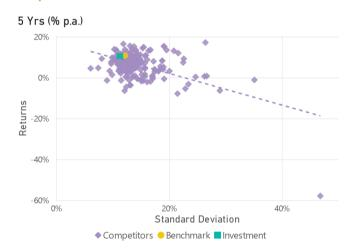
	Jan	Feb	Mar	Apr	May	Jun	Jul	Aug	Sep	Oct	Nov	Dec	YTD	BM YTD*
2023	0.97%	1.54%	1.90%	4.57%	-0.75%	2.17%	-0.25%	2.36%	-4.31%	-2.39%			5.66%	15.88%
2022	-5.07%	-5.87%	-0.61%	-3.10%	-0.15%	-3.23%	6.12%	-3.24%	-2.97%	6.28%	1.48%	-3.88%	-14.10%	-12.52%
2021	-0.39%	0.90%	3.56%	4.39%	0.53%	2.77%	5.14%	3.57%	-4.48%	1.28%	2.35%	1.78%	23.21%	29.58%
2020	4.47%	-3.02%	-6.24%	3.49%	3.58%	1.55%	2.12%	3.42%	0.33%	1.61%	4.32%	2.14%	18.62%	5.73%
2019	3.98%	6.07%	2.36%	4.20%	-2.27%	5.60%	2.92%	-0.30%	-0.61%	-0.75%	5.89%	-0.78%	29.10%	27.97%

^{*}MSCI World ex Aust \$A

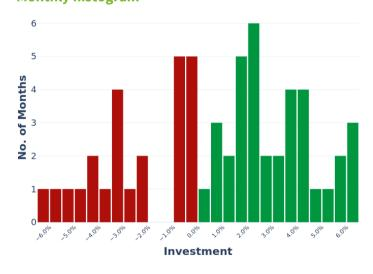
Growth of \$10,000



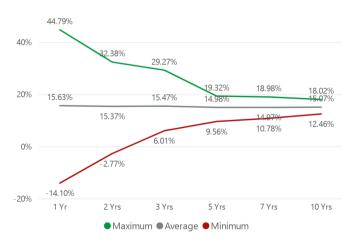
Risk / return



Monthly histogram



Minimum and maximum returns (% p.a.)





Absolute performance analysis

Instrument	1 Yr	3 Yrs	5 Yrs	10 Yrs	Inception
Investment	3.06%	6.01%	10.32%	12.46%	14.09%
Income	0.00%	0.00%	0.00%	1.16%	1.69%
Growth	3.06%	6.01%	10.32%	11.30%	12.40%
Benchmark	11.72%	11.98%	10.81%	12.10%	14.17%
Median	10.48%	9.19%	8.57%	10.09%	12.20%
Cash	3.66%	1.47%	1.31%	1.75%	2.01%

Ranking within sector (p.a.)

Ranking within Sector	1 Yr	3 Yrs	5 Yrs	Inception
Fund Ranking	184 / 218	122 / 175	56 / 149	19 / 71
Quartile	4th	3rd	2nd	2nd

Absolute risk

Instrument	1 Yr	3 Yrs	5 Yrs	10 Yrs	Inception			
Standard Deviation (% p.a.)								
Investment	8.90%	11.26%	11.29%	10.84%	10.60%			
Benchmark	9.81%	11.98%	12.17%	11.15%	11.05%			
Median	9.55%	11.34%	11.35%	10.45%	10.39%			
Downside Dev	riation (% p	.a.)						
Investment	6.32%	7.30%	6.87%	6.10%	5.69%			
Benchmark	6.87%	6.88%	7.48%	6.39%	5.95%			
Median	6.60%	6.90%	7.29%	6.27%	5.84%			

Absolute risk/return ratios

Instrument	1 Yr	3 Yrs	5 Yrs	10 Yrs	Inception
Sharpe Ratio (p.a	a.)				
Investment	-0.07	0.40	0.80	0.99	1.14
Benchmark	0.82	0.88	0.78	0.93	1.10
Median	0.71	0.68	0.64	0.80	0.98
Sortino Ratio (p.	a.)				
Investment	-0.10	0.62	1.31	1.76	2.12
Benchmark	1.17	1.53	1.27	1.62	2.04
Median	1.03	1.12	1.00	1.33	1.74

The GE team benchmarks the Fund against the MSCI AC World Net Index; however, for consistency purposes, Zenith benchmarks all global equity funds against the MSCI World ex Australia Index (\$A) to provide a common point of comparison.

Zenith notes that the GE team has been responsible for managing this Fund since July 2015. Prior to this date, the Fund was managed by Tyndall Investment Management under a multi-manager global equities mandate. As such, the performance prior to July 2015 should not be considered when assessing the GE team's performance.

All commentary below is as at 31 October 2023.

The Fund aims to exceed the return of the MSCI All Country World Index \$A by at least 3% p.a. (before fees) on a rolling three-year basis.

Disappointingly, the Fund has been unable to achieve its investment objective.

The Fund's volatility (as measured by standard deviation) has been lower than the benchmark since inception.

Investors should be aware that the GE team does not target a specific level of income returns, with distributions made annually where possible. The Fund utilises a feeder fund structure, whereby the domestic unit trust (the Fund) invests in an offshore domiciled unit trust. In general, realised gains (losses) from the offshore unit trust will be realised and retained within the offshore unit trust. As such, distributions from the Fund will be limited to any income derived from the disposal of its investment in the offshore unit trust. Given this, investors should anticipate that the Fund will not distribute a significant portion of returns in the form of income.



Relative performance

Excess returns

Statistic	1 Yr	3 Yrs	5 Yrs	10 Yrs	Inception
Excess Return	-8.66%	-5.96%	-0.49%	0.37%	-0.08%
Monthly Excess (All Mkts)	25.00%	38.89%	50.00%	50.83%	50.00%
Monthly Excess (Up Mkts)	22.22%	27.27%	37.84%	42.67%	41.11%
Monthly Excess (Down Mkts)	33.33%	57.14%	69.57%	64.44%	65.38%

Capture ratios (% p.a.)

Statistic	1 Yr	3 Yrs	5 Yrs	10 Yrs	Inception
Downside Capture	100.51%	100.46%	79.23%	82.52%	80.62%
Upside Capture	62.95%	77.20%	86.11%	92.57%	91.09%

Tracking error (% p.a.)

Instrument	1 Yr	3 Yrs	5 Yrs	10 Yrs	Inception
Investment	4.50%	4.57%	4.80%	4.18%	4.08%
Median	1.64%	1.73%	1.79%	1.48%	1.41%

Information ratio

Instrument	1 Yr	3 Yrs	5 Yrs	10 Yrs	Inception
Investment	-1.92	-1.31	-0.10	0.09	-0.02
Median	-0.76	-1.61	-1.25	-1.35	-1.40

Beta statistics

Statistic	1 Yr	3 Yrs	5 Yrs	10 Yrs	Inception
Beta	0.81	0.87	0.85	0.90	0.89
R-Squared	0.79	0.85	0.84	0.86	0.86
Correlation	0.89	0.92	0.92	0.93	0.93

All commentary below is as at 31 October 2023.

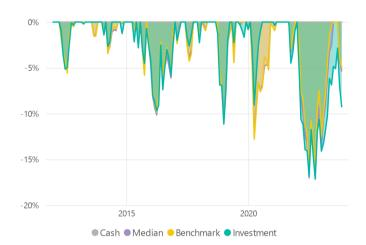
Zenith seeks to identify strategies that can outperform in over 50% of months in all market conditions, as we believe this represents consistency of manager skill. In addition, we view a strategy's ability to produce stronger upside capture ratios relative to downside capture ratios as an attractive feature.

Over the longer term, the Fund's capture ratios have been pleasing. In addition, the Fund has generated stronger outperformance consistency in falling markets. The GE team's focus on higher quality companies has proven to be somewhat defensive in falling market conditions.

The Fund is not managed to a Tracking Error target, however, the GE team expects the Fund's Tracking Error to be between 3% p.a. and 8% p.a. Tracking Error has been within this range across all assessed periods.

Drawdown analysis (since inception)

Drawdown analysis assesses the relative riskiness of a Fund versus the benchmark, in reference to capital preservation. The maximum Drawdown is recorded as the percentage decline in the value of a portfolio from peak to trough (before a new peak is achieved). All Drawdown analysis is calculated commencing from the inception date of the Fund in question, and Drawdown analysis for the Fund and benchmark(s) are calculated independently. That is, the largest drawdown for the Fund and benchmark(s) will not always refer to the same time period.



All commentary below is as at 31 October 2023.

Over the GE team's tenure as the investment manager, the Fund's drawdown profile has typically been in line with the benchmark.

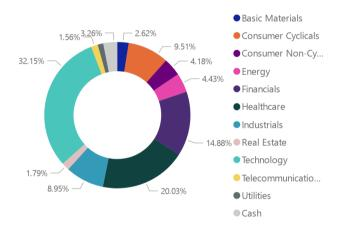


Product Exposures

Holdings as at 30 Sep 2023

Stock	Weight	Country	Sector
MICROSOFT CORP.	6.85%	USA	Technology
NVIDIA CORP.	3.48%	USA	Technology
ACCENTURE PLC.	3.45%	Ireland	Technology
HALEON	3.04%	UK	Healthcare
SAMSONITE INTL.SA	3.02%	Luxembourg	Consumer Cyclicals
Worleyparsons	2.93%	Australia	Industrials
SYNOPSYS INCO.	2.87%	USA	Technology
KBR INCO.	2.87%	USA	Technology
SCHLUMBERGER LTD.	2.79%	USA	Energy
COMPASS GROUP PLC.	2.75%	UK	Consumer Cyclicals

Equity sector exposure



Equity country exposure





Fund commentary

Fund risks

Zenith has identified the following key risks of the Fund. Although Zenith believes the risks noted are all significant, we have listed them in order of importance. In addition, we have not intended to highlight all possible risks:

Key person risk: As with most fund managers, the GE team is subject to a level of key person risk. Whilst this risk is mitigated the multiple portfolio manager structure, which minimises the reliance on a single investment professional, Zenith believes that the departure of William Low would have a material impact on the Fund. In addition, the departure of any of the five portfolio managers would trigger an immediate review of the Fund's rating.

Relative performance risk: The Fund is managed in a benchmark unaware manner and holds between 40 and 60 (typically 40 to 50) stocks. As such, the Fund may experience periods of volatility and performance divergence from the benchmark and peers.

Capacity risk: Excessive levels of funds under management (FUM) can inhibit a portfolio manager's ability to trade portfolio positions effectively, limiting outperformance potential. The GE team has set a capacity target for the global strategies managed by the team of \$US 20 billion. As at 31 October 2023, the strategy had FUM of approximately \$US 3.9 billion. At this level, Zenith does not believe capacity is an issue. Notwithstanding this, Zenith will continue to monitor FUM levels and corresponding excess return generation closely, to ensure that increasing levels of FUM do not negatively impact performance.

Emerging markets risk: The Fund is permitted to hold emerging market companies. While exposure to emerging markets has the potential to enhance returns and add diversification to the Fund, it can also be a source of added volatility and may be detrimental to the preservation of capital. Zenith would prefer to see an appropriate hard limit on the Fund's exposure to emerging markets.

Team focus risk: In addition to this Fund, the investment team is responsible for an energy transition strategy. As such, Zenith believes there is the potential that the team's focus may be diluted away from the Fund. However, we are comforted by the of high overlap between the strategies.

Structure risk: The Fund feeds into an Australian dollar unhedged share class of the Luxembourg-domiciled Nikko AM Global Equity Fund.

While the Master/Feeder fund structure is widely used as a means of accessing offshore fund capabilities in the Australian market, this does introduce an additional layer of risk. The Australian domiciled vehicle will invest the majority of its assets in the Master Fund and thus will be affected by the performance of this fund and ultimately its ability to access this investment.

Security/asset selection

The initial universe for the Fund includes all listed companies in developed and emerging markets. The GE team focuses on companies with a market capitalisation greater than \$US 1 billion and a minimum daily trading volume of approximately \$US 10 million.

Each team member is responsible for filtering their respective areas of coverage and identifying companies worthy of detailed fundamental research. Inputs utilised within the filtering process include:

- · Analyst insight through previous coverage and experience.
- The output of the team's quarterly macroeconomic strategy discussions that focus on the key drivers for global markets, specific sectors, geographies or investment styles.
- A screening tool that incorporates traditional quantitative data and a range of third-party sourced information (examples are Starmine, Factset and Credit Suisse HOLT).
 Each team member is afforded the discretion to utilise these tools as appropriate for their sectors.

Approximately 500 companies pass through the filtering process, which includes regular team meetings where potential ideas are discussed. Of these 500 companies, approximately 100 companies are deemed worthy for detailed fundamental research, while approximately 400 companies remain on a watch list.

As part of the detailed fundamental analysis, team members build company-specific financial models, which involves forecasting the income, balance sheet and cash flows statement for a minimum of five years. Inputs to these forecasts include macroeconomic variables, industry dynamics and a number of specific fundamental factors. These financial forecasts are utilised to derive fair value estimates for a stock.

Company visits and the assessment of management form a critical component of the stock selection process. One-on-one meetings with management are seen as integral in verifying the investment team's financial models.

Each team member makes specific stock recommendations based on the output from their financial models and qualitative research. Each recommendation is subject to a peer-review process at regular meetings.

On a monthly basis, these companies are reassessed by the respective team members and ranked by a proprietary stock ranking tool, which assists in the identification of stocks with the highest degree of upside potential, the greatest conviction levels and return drivers that are stock specific.

Zenith believes the GE team's security selection process is logically structured and appropriately leverages its experience.

Responsible investment approach

The GE team has an established Responsible Investment Policy, last updated in 2022, that guides its investment decisions.

The GE team takes an active approach to ESG issues, which is evaluated as part of the team's fundamental analysis process with any concerns included in the research report on each company. As required, the investment team will engage with companies on ESG concerns, particularly to understand the risks facing the company. Proxy voting is completed independently within NAM.



Zenith believes that this qualitative analysis of a company's operations is crucial on a forward basis, given that a company's performance with regards to ESG considerations is increasingly being reflected in the company's share price. Overall, Zenith is comfortable with the GE team's approach to ESG.

Zenith has assigned the Fund a responsible investment classification of Integrated.

Portfolio construction

The GE teamemploys a consensus-based decision-making approach where all research, discussion and portfolio construction decisions involve all team members. Zenith views this positively, as we believe it promotes collective accountability and a strong peer-review process.

The largest weights in the Fund are expected to exhibit the highest degree of upside potential, the greatest conviction levels and return drivers that are stock specific. The most attractive stocks can be held up to 5% overweight at the time of purchase.

The Fund typically holds between 40 and 50 positions. Whilst sector and geographic exposures are primarily an outcome of the fundamental investment process, the team considers the Fund's exposures to avoid excessive concentration.

The GE team expects the portfolio to remain fully invested at all times. The Fund has a hard cash limit of 10%. Zenith is supportive of the GE team's approach as we believe that active managers should remain fully invested and cash holdings kept to a minimum.

The Fund has a strict sell discipline in place. The main factors leading to a sale include:

- A stock approaching its target price and an upward revision to the target price is unwarranted
- · A fundamental alteration to a stock's investment thesis
- · Reduction in analyst conviction
- · Superior investment opportunities

The Fund's portfolio turnover is expected to be less than 50% p.a. over a market cycle, which Zenith considers to be moderate.

Zenith believes the GE team's portfolio construction process is well structured, resulting in the its best ideas being reflected in the Fund.

Risk management

Whilst the Fund's risk constraints and portfolio construction guidelines are relatively limited and broad in nature, Zenith believes they are consistent with the GE team's benchmark unaware approach and should be sufficient to ensure adequate portfolio diversification.

The GE team's first layer of risk management is implemented through its detailed fundamental stock research process. In addition, the GE team employs a combination of internal, proprietary models as well as third party risk models, which are used to augment the investment team's understanding of the risk characteristics of the Fund. These include:

- Barra risk model used to monitor key risk statistics (such as market sensitivity, volatility and tracking error) and to decompose the portfolio into a range of factors such as dividend yield, size, sector or country factors
- NAM's front office reporting systems, Bloomberg AIMs and Factset - used to monitor stock, sector and country positions on a daily basis

Zenith believes the GE team has appropriate risk management systems and processes in place to adequately monitor portfolio exposures and the potential for any unintended style, size or other biases.

Investment fees

	Fund	Sector Average
Total Fees and Costs (RG 97)	1.05 % p.a.	0.94 % p.a.
Management Fees and Costs	0.99 % p.a.	0.82 % p.a.
Transaction Costs	0.06 % p.a.	0.04 % p.a.
Performance fees as at 30 Jun 2023	0.00 %	0.11 %
Performance fees description	N/A	
Management Cost	0.99 % p.a.	0.86 % p.a.
Buy / Sell spread	0.15 % / 0.15 %	0.15 % / 0.15 %

All fees and costs are inclusive of GST unless indicated otherwise. The Performance Fee shown is the performance fee disclosed in the PDS. It is calculated by taking the average performance fees charged over the last five financial years (or less if the investment or performance fee mechanism has not been in place for five financial years).

The sector average management cost is based on the average management cost of all flagship International Shares – Global (Unhedged) funds surveyed by Zenith.

Overall, Zenith believes the Fund's fee structure is fair, relative to peers, given its stated objectives. However, we believe that investors have been ionsufficiently compensated by way of risk-adjusted performance given the fees paid over the past three years (ending 30 June 2023).

The fees mentioned above are reflective of the flagship version only. Fees may differ when the product is accessed through an alternate investment vehicle such as a platform.

About the fund manager

Organisation

Nikko Asset Management Co Ltd (NAM) is a Tokyo-based firm that managed approximately \$US 211 billion (as at 31 October 2023) across a range of asset classes. Established in 1959, NAM has representation in 11 countries, servicing both retail and institutional clients.

The Fund is distributed by Yarra Capital Management (Yarra), a Melbourne-based boutique fund manager offering a broad range of active strategies spanning equities and fixed income.

Yarra was established in 2017 following the management buyout of Goldman Sachs Asset Management's Australian-focused investment capabilities. The buyout also included the operating platform, backed by TA Associates, a global growth private equity firm with a long history of investing in funds management companies.

In April 2021, Yarra completed the acquisition of NAM's Australian business, with NAM retaining a 20% stake in the enlarged group. As a result of this partnership, Yarra assumed



responsibility for the distribution of NAM's global suite of products in the Australian market. Zenith views the support from Yarra positively as it allows the investment team to predominantly focus on investment-related activities.

As at 31 October 2023, NAM managed approximately \$US 3.9 billion in the strategy, approximately \$A 275 million of which was invested in the Fund.

Investment personnel

Name	Title	Industry Experience (yrs)	Tenure (yrs)	Location
William Low	Head of Global Equities	35	9	Edinburgh, UK
Johnny Russell	Investment Director	24	9	Edinburgh, UK
James Kinghorn	Investment Director	23	9	Edinburgh, UK
Iain Fulton	Investment Director	26	9	Edinburgh, UK
Greig Bryson	Investment Director	22	9	Edinburgh, UK

NAM's global equities (GE) team of eight is led by William Low who has over 35 years of investment experience. Before joining NAM in August 2014, Low worked at Scottish Widows Investment Partnership (SWIP). Prior to SWIP, Low held portfolio management responsibilities at BlackRock.

The five senior members of the team (including Low) joined NAM from SWIP in August 2014, having worked together on the Global Share strategy from March 2011 to March 2014. Since 2019, an additional three research analysts have joined the team. Zenith views NAM's commitment to adding resourcing to the team positively, believing it is adequately resourced to manage the Fund.

The GE team employs a consensus-based decision-making approach where all research, discussion and portfolio construction decisions involve all team members. A flat team structure and detailed investment process ensure there is a transparent environment, where each team member contributes to decisions. Zenith notes that there are long-term working relationships within the team, which we believe supports the team's collegiate structure.

The team is divided across global sector lines, with each team member responsible for generating stock ideas in their respective sectors. The team does not seek to cover the entire universe of global stocks, preferring to focus on areas of the market where they believe excess return potential exists.

The team has the ability to leverage the broader global resources of NAM, which include multi-asset, equity and fixed income capabilities. While there is no formal dialogue, interaction is generally based on a merit basis.

The GE team's remuneration structure consists of a base salary, annual bonus and a revenue-sharing arrangement. The revenue derived from the Global Equity strategy is split between the investment team and NAM. The investment team's allocation is split amongst each team member. Zenith believes the GE team's

remuneration structure appropriately aligns the interests of the team with investors.

Overall, Zenith has high regard for the senior members of the team, viewing their experience and long-term working relationship positively.

About the sector

Sector characteristics

International equities offer Australian investors the ability to access a broader opportunity set, with the potential to invest in segments not well represented in the Australian equity market. Given that international markets are not perfectly correlated with the Australian equity market, funds that invest internationally can provide diversification benefits to a portfolio.

The Zenith 'International Shares - Global (Unhedged)' sector consists of long-only products that invest in global equity markets. The sector incorporates both benchmark-aware and benchmark-unaware strategies that focus predominantly on larger capitalisation stocks. The sector is one of the most competitive fields in the investment landscape, based on the number of managers and strategies available to investors.

Zenith benchmarks all products in this sector against the MSCI World ex-Australia Index (Index), which corresponds with the benchmark employed by most funds in the sector. The Index is market-capitalisation weighted, resulting in companies with the largest market capitalisations receiving the highest weightings. Zenith expects rated international equity funds to outperform the Index over the long term.

The Index consists of approximately 1,453 securities listed in 22 developed markets (Austria, Belgium, Canada, Denmark, Finland, France, Germany, Hong Kong, Ireland, Israel, Italy, Japan, Netherlands, New Zealand, Norway, Portugal, Singapore, Spain, Sweden, Switzerland, the United Kingdom, and the United States). As at 31 October 2023, the United States, Japan and United Kingdom represented a significant portion of the MSCI World ex-Australia Index, with each country accounting for 71%, 6% and 4% respectively. In addition, the top 10 stocks represented approximately 21% of the Index. Although the Index excludes emerging and frontier markets, many products retain mandate flexibility to invest in these markets.

Products in this sub-asset class are currency unhedged, resulting in their returns being affected by fluctuations in the Australian Dollar (AUD) relative to other global currencies.

Sector risks

Products within the 'International Shares - Global (Unhedged)' sector are exposed to the following broad risks:

Market and economic risk: A sustained downturn across international equity markets is a risk to the absolute performance of products in the sub-asset class. Additionally, changes in economic, social, technological or political conditions, as well as market sentiment, could also lead to negative fund performance. Investors adhering to a fund's prescribed investment timeframe can significantly reduce this risk

Australian dollar (AUD) currency risk: The AUD has historically experienced declines during weaker market environments, and appreciation in market upturns. A hedged



global equities fund is likely to benefit relative to an unhedged fund in periods when the AUD appreciates. Conversely, an unhedged global equities fund is likely to benefit relative to hedged funds in periods where the AUD depreciates.

Zenith believes that the currency impact on performance will be minimal over the long term and therefore does not advocate retail investors making active currency decisions based on near-term currency predictions. For investors who are concerned about the short-term risks associated with taking fully unhedged or hedged currency positions, Zenith suggests blending hedged and unhedged global equity exposures to reduce short-term volatility.

Specific security risk: This is the risk associated with an individual security. The price of common shares in a company may be affected by unexpected changes in company operations, such as changes in management or the loss of a significant customer.

Liquidity risk: This is the risk that a security or asset cannot be traded promptly, due to insufficient trading volumes in equity markets. When trading volumes are low, buyers/sellers can significantly impact the price of a security when entering or exiting a position.

Style bias risk: International equity managers employ different investment styles such as Growth, Value or Neutral (a combination of Value and Growth). Each style is conducive to certain market conditions. Investors adhering to a fund's prescribed investment timeframe can significantly reduce this risk.

Capacity risk: High levels of funds under management (FUM) can present additional challenges to an equity manager. High FUM has the potential to restrict a manager's ability to trade efficiently and/or be forced to disclose substantial shareholdings to the market (more common in smaller companies).

Regulatory risk: All investments risk being affected by changes to government policies, regulations and laws. Security prices in which funds may have exposure are also subject to certain risks arising from government intervention across international equity markets. Such regulation or intervention could adversely affect fund performance.

Administration and operations

Responsible Entity

Nikko Asset Management Australia Limited

Zenith rating

Report certification

Date of issue: 29 Nov 2023

Role	Analyst	Title
Analyst	Quan Nguyen	Head of Equities
Sector Lead	Quan Nguyen	Head of Equities
Authoriser	Bronwen Moncrieff	Head of Research

Association & relationship

ASIC Regulatory Guide RG79.164 requires Research Houses to disclose certain associations or relationships that they may have with a product issuer. We may receive remuneration from an issuer or investment manager for subscription to our other research/ data services or the research/ data services of our related entities. Conflict management arrangements are in place where we or our related entities provide research services to the product issuer or financial advisory businesses who provide financial planning services to investors and are also associated entities of product issuers. This is in accordance with the Zenith Group's Conflict of Interests Policy. Further details in relation to our relationships and associations are available on request.

Rating history

As At	Rating
29 Nov 2023	Recommended
30 Nov 2022	Recommended
24 Nov 2021	Recommended
15 Mar 2021	Recommended
25 Nov 2020	Recommended
27 Nov 2019	Recommended
28 Nov 2018	Recommended

Last 5 years only displayed. Longer histories available on request.

In March 2021, Zenith implemented a new ratings methodology for products classified as Traditional Index. Any rating issued from this date forward for Traditional Index products only reflect this change in methodology, with the relevant Traditional Index ratings being Index Approved, Index Recommended and Index Highly Recommended. Ratings issued for Traditional Index products prior to March 2021 are retained for historical purposes in line with our regulatory requirements and were issued in line with Zenith's Fund Research Methodology. Further information in relation to Zenith's Traditional Index Research Methodology and Traditional Index Ratings can be found on the Zenith website.



Disclaimer and disclosure

Zenith Investment Partners (ABN 27 103 132 672) is the holder of Australian Financial Services Licence 226872 and is authorised to provide general financial product advice. This Product Assessment Report (report) has been prepared by Zenith exclusively for Zenith clients and should not be relied on by any other person. Any advice or rating contained in this report is limited to General Advice for Wholesale clients only, based solely on the assessment of the investment merits of the financial product. This report is current as at the date of issue until it is updated, replaced or withdrawn and is subject to change at any time without notice in line with Zenith's regulatory guidelines. Zenith clients are advised to check the currency of reports and ratings via Zenith's website for updates and should also verify information in relation to the fund with the relevant Fund Manager. Any advice contained in this report has been prepared without taking into account the objectives, financial situation or needs of any specific person who may read it, including target markets of financial products, where applicable. It is not a specific recommendation to purchase, sell or hold the relevant product(s). Investors should seek their own independent financial or tax advice, obtain a copy of, and consider any relevant PDS or offer document and consider the appropriateness of this advice in light of their own objectives prior to making any investment decision. Zenith charges an upfront flat fee to the Product Issuer, Fund Manager or other related party to produce research on funds that conform to Zenith's Research Methodology. Zenith's fee and Analyst remuneration are not linked to the rating outcome in any way. Views expressed in Zenith reports accurately reflect the personal, professional, reasonable opinion of the Analyst who has prepared the report. Zenith may also receive a fee for other non-research related services such as subscription fees for Zenith's research services and/or for the provision of investment consultancy services. Conflicts management arrangements are in place where Zenith provides research services to financial advisory businesses who provide financial planning services to investors and are also associated entities of the product issuers, with any such conflicts of interest disclosed within reports as appropriate. Full details regarding such arrangements are outlined in Zenith's Conflicts of Interest Policy.

Zenith's research process seeks to identify investment managers considered to be the 'best of breed' through a comprehensive, multi-dimensional selection process. Zenith utilises both quantitative and qualitative factors in its ratings models. Models maximise commonality across different asset classes while retaining flexibility for specialist asset classes and strategies. The selection process is rigorous in both its qualitative and quantitative analysis and each component is equally weighted. Zenith does not manage any proprietary assets and as such Zenith is able to choose investment managers with absolute independence and objectivity. More detailed information regarding Zenith's fund research methodology and Zenith's traditional index research methodology, coverage and ratings is available on Zenith's website at <u>Fund Research Methodology</u> and <u>Traditional Index Research Methodology</u>.

This report is subject to copyright and may not be reproduced, modified or distributed without the consent of the copyright owner. The information contained in this report has been prepared in good faith and is believed to be reliable at the time it was prepared, however, no representation, warranty or undertaking is given or made in relation to the accuracy or completeness of the information presented in this report. Except for any liability which cannot be excluded, Zenith does not accept any liability, whether direct or indirect arising from the use of information contained in this report. Past performance is not an indication of future performance.

Third Party data may be sourced from Financial Express, Refinitiv, Bloomberg and/or MSCI. Third party data and content used in this document has not been independently verified by Zenith and Zenith provides no warranty, representation or responsibility to update this document. Third Party data is the intellectual property of that third party and must not be reproduced, stored or transmitted without their consent.

Full details regarding the methodology, ratings definitions and regulatory compliance are available at <u>Fund Research Regulatory</u> Guidelines.

Zenith is not required to be licensed under New Zealand law or be registered on the FSPR. Zenith has not engaged or authorised any party to provide financial advice on its behalf to New Zealand investors.

Zenith ratings and research are prepared by Zenith and are not connected in any way to research and ratings prepared by any of our related entities.

This report refers to the Australian unit trust for the fund, and the fund and benchmark returns are all in AUD.

© 2023 Zenith Investment Partners. All rights reserved.

Zenith has charged Nikko Asset Management Ltd a fee to produce this report.